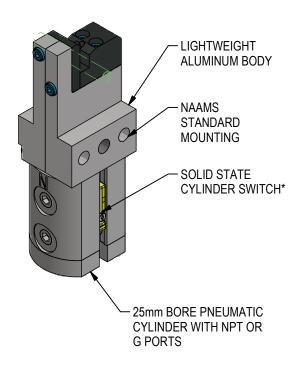


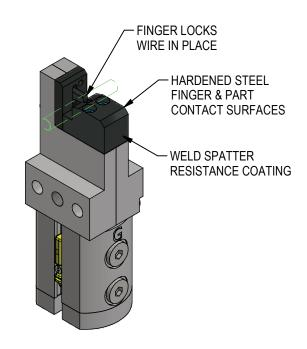
# **WIRE CLAMP TCA**

FOR WORKPIECE DIAMETERS 3mm THRU 10mm



### **APPLICATIONS:**

SEATING
INSTRUMENT PANELS
APPLIANCE MANUFACTURING
EXHAUST



\*OPTIONAL

RELEASED 1/1/22

ORDERING INFORMATION

NOTE: ALL BOXES MUST BE FILLED IN FOR A COMPLETE PART NUMBER

T C A	X O
Workpiece Diameter  070 3.0mm thru 10.0mm Wire Dia Example: 070 = 7.0mm Wire Dia	
Actuator	REPLACEMENT CYLINDER
N NPT Ports G G Ports	ORDER #TCA-RCA
Cylinder Switch  OO No Switch	See sheet 4 for instructions
LX See Welker Cylinder Switch Chart	

CYLINDER SWITCH CHART				
SWITCH OPTION	MFR PART NUMBER	MFR	DESCRIPTION	
L3* SWITCH L3	SWITCH L3	WELKER	4-WIRE, 4-PIN, DC (PNP) M12 X 1 QUICK DISCONNECT. WELD	
			FIELD IMMUNE**, COMPARABLE TO WORLD SWITCHES	
L5	MK5113 ifm EFECTO	ifee EEECTOD	3-WIRE, 4-PIN, DC (NPN) M12 X 1 QUICK DISCONNECT. SINGLE	
		IIIII EFECTOR	CONNECTOR SWITCH; 2 SWITCHES INSTALLED	

\*STANDARD SWITCH OPTION. OTHER OPTIONS MAY AFFECT PRICE & DELIVERY

\*\*NOTE THAT SOME MID AND LOW FREQUENCY DC RESISTANCE APPLICATIONS (I.E. ALUMINUM RESISTANCE WELDING APPLICATIONS) MAY CAUSE A FAULT. IN THESE APPLICATIONS, IT IS RECOMMENDED THAT THE SENSOR BE IGNORED/BYPASSED DURING THE WELDING CYCLE.

#### **WIRE CLAMP WORKSHEET**

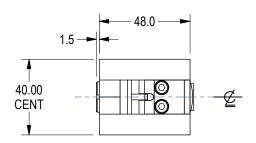
Project	Station #		Date		
Customer	Contact		Email	Phone	
NOMINAL WIRE DIAMETER: + Tolerance ± = Max Dia.					
Part print attached					
RECOMMENDED OPENING SIZE:	Series	Application	Opening size	ze	
	TCA	ALL	Maximum diameter +	0.2mm	
Part #					
Approval					

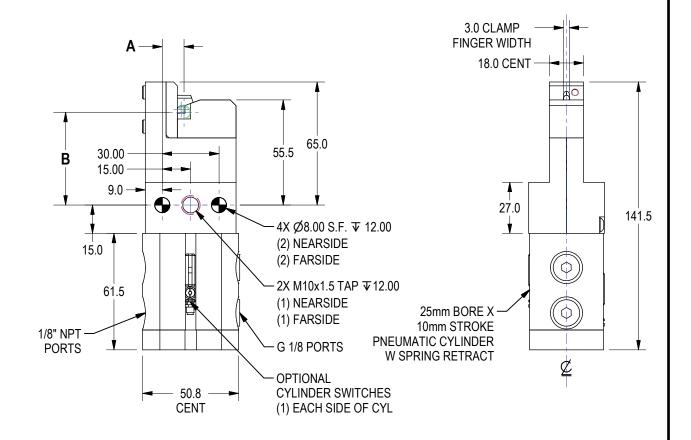
(DO NOT SCALE DRAWING)



## **GENERAL DIMENSIONS**

**A** = 8.0 + 1/2 WORKPIECE DIAMETER **B** = 52.5 - 1/2 WORKPIECE DIAMETER





UNIT V

UNIT WEIGHT: 1.3 LBS

(DO NOT SCALE DRAWING)

ENGINEERED PRODUCTS
800-229-0890 www.welkerproducts.com

SHEET 3

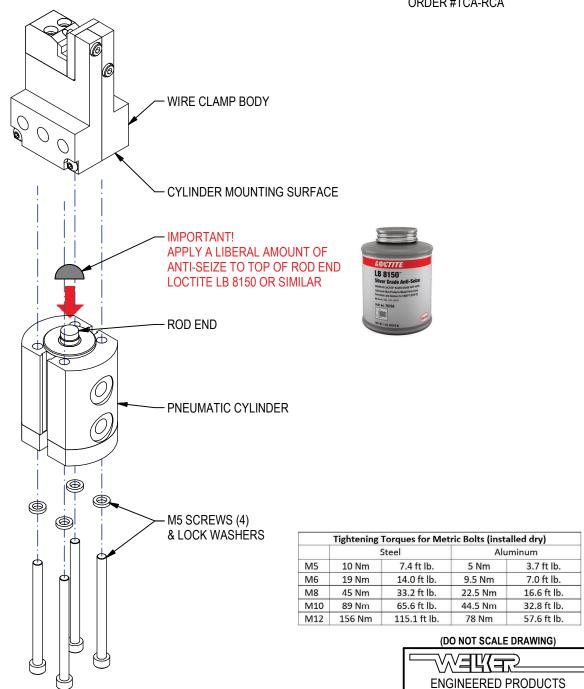
#### PNEUMATIC CYLINDER REPLACEMENT

- DISCONNECT AIR SUPPLY.
- REMOVE M5 SCREWS & LOCK WASHERS SECURING CYLINDER TO CLAMP. REMOVE CYLINDER, NOTING PORT POSITION.
- CLEAN CYLINDER MOUNTING SURFACE OF CLAMP BODY.
- APPLY A LIBERAL AMOUNT OF ANTI-SEIZE TO TOP OF ROD END: LOCTITE LB 8150 OR SIMILAR.
- INSTALL CYLINDER TO CLAMP. SECURE WITH M5 SCREWS & LOCK WASHERS. USE REMOVABLE THREAD ADHESIVE ON ALL SCREWS.
- 6. TIGHTEN TO TORQUE SHOWN.

#### REPLACEMENT CYLINDER

ORDER #TCA-RCA

800-229-0890 www.welkerproducts.com



SHEET 4